Technical Paper

Development of PLUS (Parallel Link Undercarriage System)

Hiroyuki Nakaishi

Kazuo Maeda

A reduction in the R&M (repair and maintenance) cost for bulldozer undercarriages has been demanded by customers due to the considerable expense involved. The authors attempted to develop a rotary bushing to extend the life of bulldozers, but were unable to achieve this with existing technologies. PLUS is a new technology for undercarriages of small- and medium-class bulldozers, achieving twice the wear life of conventional types. The authors have established parallel link technology while maintaining strength equivalent to that of conventional tracks by achieving a new long-life track seal for PLUS.

Key Words: Bulldozer, Undercarriage, Rotary Bushing, Parallel Link

1. Background

The undercarriage makes up a considerable proportion of the R&M cost, which is the expense incurred by the user after purchasing a bulldozer, of which, in turn, the track shoe and sprockets account for more than 70%. A detailed analysis of this R&M cost shows a high replacement frequency, indicating that the R&M cost of the bushings and sprockets needs to be improved to reduce the total R&M cost. One solution to this challenge is to improve their service life.

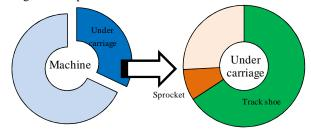
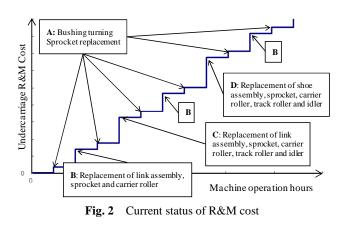


Fig. 1 Proportion of R&M cost



2. Bushing Wear Mechanism and Past Activities

As illustrated in **Fig. 3**, the bushings of the bulldozer and hydraulic excavator receive the traction force of the sprockets and transmit it to the pin and link, and the shoe grousers receive a reaction force from the ground surface to move the machine.

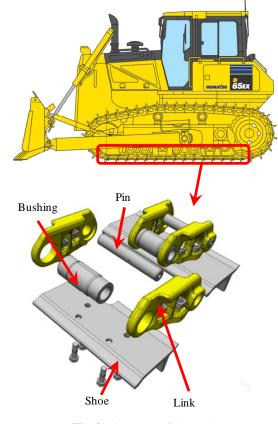
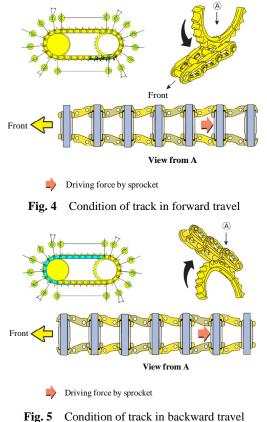
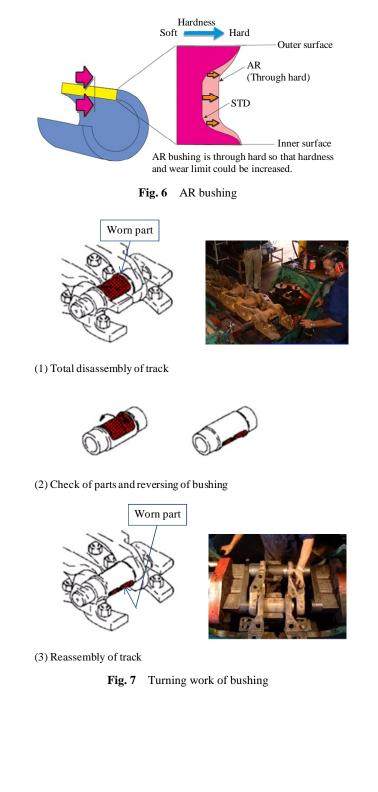


Fig. 3 Structure of the track

Fig. 4 illustrates a traction force being applied from the sprockets on the underside of the machine to the bushings in forward travel while the bushings and sprockets seldom slip. However, the traction force of the bulldozer that digs and moves soil in forward travel is very strong and high plenary pressure is generated between the pin and bushing. They slide in this condition and are prone to wear due to galling. Conversely, as illustrated in Fig. 5, a traction force applies from the sprockets on the upper side of the machine to the bushings when the machine travels backward. The traction force during backward travel is small compared with that during forward travel, but the bushings and sprockets always slip and wear of the bushings and sprockets accelerates. This means that the track is a structure that is susceptible to galling wear (pitch elongation) between the pin and bushing in forward travel and to wear of the bushings and sprockets in backward travel.

In the 1980s, an oil-sealed track was developed, which significantly improved the wear between the pins and bushings (pitch elongation), attracting attention to an extension of the bushing wear life. The abrasion-resistance (AR) bushings shown in **Fig. 6** were mounted to achieve large-diameter bushings and for areas causing early wear due to sandy ground and with a light load, to lengthen the life. The wear life was improved from various aspects such as improved repair technology, apart from the quality enhancement of parts, such as facilitating bushing turning work to reuse the rear sides of bushings having reached their wear limits as shown in **Fig. 7**. Nevertheless, the bushing wear life remained the main obstacle to extending the track life.





3. PLUS Design Concept

The concept of a rotary bushing (see bottom part of **Table 1**) that rotates the bushing and sprocket without them slipping was developed to improve the bushing wear life, following effort made in various areas.

1) Splitting the bushings significantly varies the strength balance and link strength is reduced to a maximum of 45% of the conventional level, making it difficult to ensure the strength of the track assembly.

2) Because the life of the track seal was short, the overall track life was not extended, despite the extended wear life of the bushing.

The foregoing challenges were encountered and the following targets set prior to developing PLUS:

1) To ensure strength equivalent or superior to that of the conventional track even when a rotary-bushing track is installed.

2) To achieve balance in the wear life of the entire undercarriage, as illustrated in **Fig. 8**. To double the wear life of all parts compared with conventional bushings.

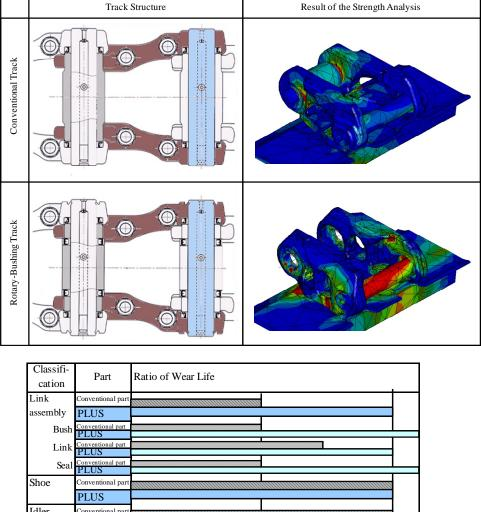
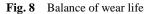


Table 1 Track structures and result of the strength analysis

Classifi- cation	Part	Ratio of Wear Life
Link	Conventional part	
assembly	PLUS	
Bush	Conventional part PLUS	
Link	Conventional part PLUS	
Shoe	Conventional part	
	PLUS	
Idler	Conventional part	
	PLUS	
Track	Conventional part	
roller	PLUS	
Carrier	Conventional part	
roller	PLUS	
Tee	Conventional part	
	PLUS	
		\wedge
		he life of a conventional track is letermined by the bushing wear The target of PLUS is twice that of a conventional track



4. Development of Parallel Link

A track with a new structure dedicated to rotary bushings was studied, instead of using rotary bushings as in the conventional track, to ensure strength equivalent or superior to that of the conventional tracks. As illustrated in Fig. 9, the parallel link was anticipated to offer various advantages, such as in overall strength and easy on-site maintenance, by splitting functions to the outer and inner links. In fact, the pins were press fitted into holes at both ends of the outer link and strength equivalent or superior to that of the conventional outer link could be easily obtained. However, the inner link was press-fitted only with bushings, which received the traction force, into holes at both ends and the strength had to be ensured by the link alone. The rigidity balance of the outer and inner links was therefore repeatedly studied. As a result, it was found that assuming the length of the press-fitted parts of the outer and inner links to be t and T respectively,

T/t = 1.3 to 1.4

should preferably be set as shown in **Fig. 10**. A similar result was also obtained in a bench test. No cracking due to a change in shape was found during in-house field tests and seeding tests.

Regarding easy on-site maintainability, which was another feature of the parallel link, it was confirmed that any outer link could be dismounted easily, as illustrated in **Fig. 11**.

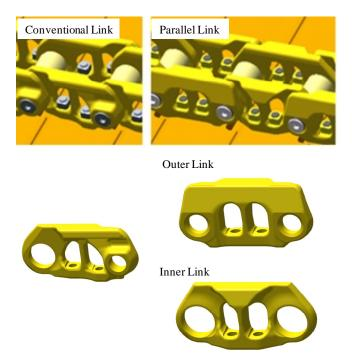
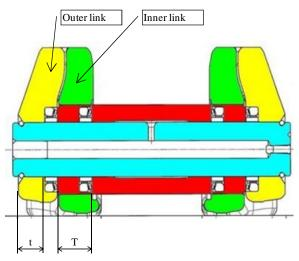
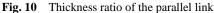



Fig. 9 Conventional link and parallel link







(1) The shoe plate is dismounted and a special jig is mounted.



(2) The outer link is removed.



- (3) The outer link and pin on the opposite side are simultaneously removed.
 - Fig. 11 Check of disassembly of the PLUS track in the field

4. Drastic Improvement in Seal Life

As illustrated in **Fig. 12**, the track seal is composed of a seal, which forms the seal surface, and a load ring that generates a load. Effort has continuously been made to extend the seal life. However, the target for PLUS was to more than double the service life, which led to the following goals being set:

1) A longer stroke that ensures the necessary load while restraining the maximum load (See Fig. 13) and

2) A stable end play.

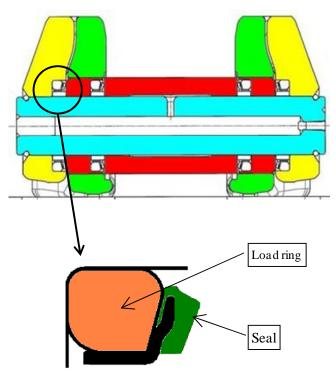


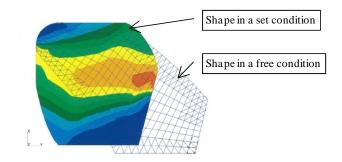
Fig. 12 Shape of the track seal

The stroke is lengthened to generate the necessary load is restrained Free condition Free condition Fig. 13 Aim of the track seal design

4.1 Development of a New Seal for Small and Medium Bulldozers

As mentioned earlier, the target life of PLUS was more than double that of conventional seals. A new seal for small and medium bulldozers was therefore developed, based on the track seal that was placed on the large bulldozers sold on the market ahead of the new seal. The load ring was developed by designing an optimum shape by studying the stress distribution inside the load ring, as shown in **Fig. 14**, and generating the load and stroke of the necessary load using software for finite element analysis capable of handling significant deformation.

The bushing with a seal surface was machined entirely after heat treatment to form a stable seal surface. Compared with conventional bushings, the accuracy of the parts could be improved drastically. A bench test of a combination of parts with the new seal mentioned above showed that the service life would improve to more than double that of conventional seals.

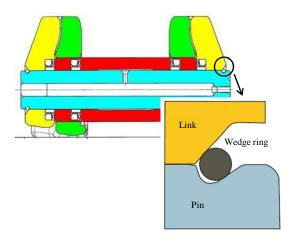


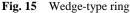


4.2 Stabilization of End Play

The new seal significantly improved the seal performance, but a high holding strength for an extended period was necessary to endure extended operation hours. To meet this challenge, the wedge-type ring shown in **Fig. 15** that was developed for large bulldozers and was proven to be viable on the market was used and high holding strength was continuously generated, thereby achieving stable end play.

In fact, the results of end play measurements following an in-house field test and also seeding tests were satisfactory, while oil consumption was also confirmed as appropriate.



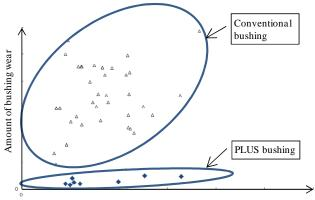


Load

5. Conclusion

Simultaneously with the in-house field test, seeding tests were implemented in various global locations, which verified that the initially set target of doubling the undercarriage wear life had indeed been achieved. As plotted in **Fig. 16**, the service lives of bushings and sprockets showed particular improvement, confirmed as more than double that of conventional parts. The R&M cost was also lowered more than 30% compared with conventional undercarriages.

PLUS has surely contributed in upgrading the product power of Komatsu's small and medium bulldozers and increasing Komatsu's share in the after-sales market.



Operation hours

Fig. 16 Amount of Bushing Wear

Introduction of the writers



Hiroyuki Nakaishi

Entered Komatsu in 1972. Currently assigned to the Construction Equipment Technical Center 1, Corporate Development Division.

Kazuo Maeda



Entered Komatsu in 2000. Currently assigned to the Construction Equipment Technical Center 1, Corporate Development Division.

[A few words from the writers]

It took considerable time to actualize the concept of our predecessors for a rotary bushing and the writers are delighted that its volume production could be accomplished.

Needless to say, effort will be made to deploy PLUS to other models and machine types and upgrade the level of basic technology, in order to develop components that will boost Komatsu's product power.